





# GLASS HEALTH PR SURVEY

EXPLORING CONSUMER ATTITUDES
RELATED TO PACKAGING AND
FOOD AND DRINK SAFETY



# **METHODOLOGY**

Online survey in 11 EU countries. Sample size of n=1.000 for tier 1 countries and n=500 for tier 2 countries

In all countries, the sample is representative for a country population of a set age (25-64 yrs old). For gender split, we have a female/male distribution of 75/25.

All consumers participating in the survey are (co)responsible for household grocery shopping.

Field period: 24th February- 7th March 2014

		Country	Sample size
TIER 1		France	n=1010
		Italy	n=1022
		Germany	n=1012
		Spain	n=1017
	*	UK	n=1020
TIER 2		Austria	n=510
	-	Croatia (*)	n=511
		Czech Republic	n=507
		Poland	n=508
	#	Slovakia	n=507
	+	Switzerland	n=511

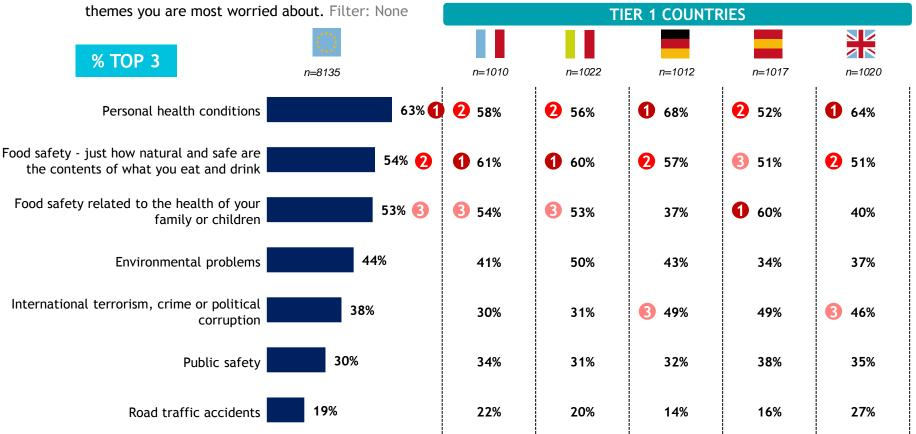




## **DAILY LIFE WORRIES**

### For Tier 1 countries, consumers in France, Italy and Spain worry most about food safety

Q: We know people often worry about the economy or personal finances. Below we have listed some more themes and topics that people are concerned about in their daily life. Please indicate which three of these







## **DAILY LIFE WORRIES**

### For Tier 2 countries, daily food worries are highest in Czech Rep., Croatia and Slovakia

Q: We know people often worry about the economy or personal finances. Below we have listed some more themes and topics that people are concerned about in their daily life. Please indicate which three of these themes you

are most worried about. Filter: None **TIER 1 COUNTRIES** 井 889 **% TOP 3** n=8135n=510n=511n=507n=508n=507n=511183% 1 64% **2**55% 63%1 **361% 2** 62% Personal health conditions **1**70% Food safety - just how natural and safe are 54% 🕖 **2**63% **355%** 42% **66% 63** 53% 41% the contents of what you eat and drink Food safety related to the health of your **2**58% 53% **1** 64% **2**69% 47% **1**166% 38% family or children 1155% **63** 47% 44% 53% 33% 42% 45% Environmental problems International terrorism, crime or political 38% **2** 48% 33% 16% 26% 35% **348%** corruption 30% 33% 14% 25% 20% 38% 24% Public safety 19% 13% 12% 10% 30% 20% 24% Road traffic accidents

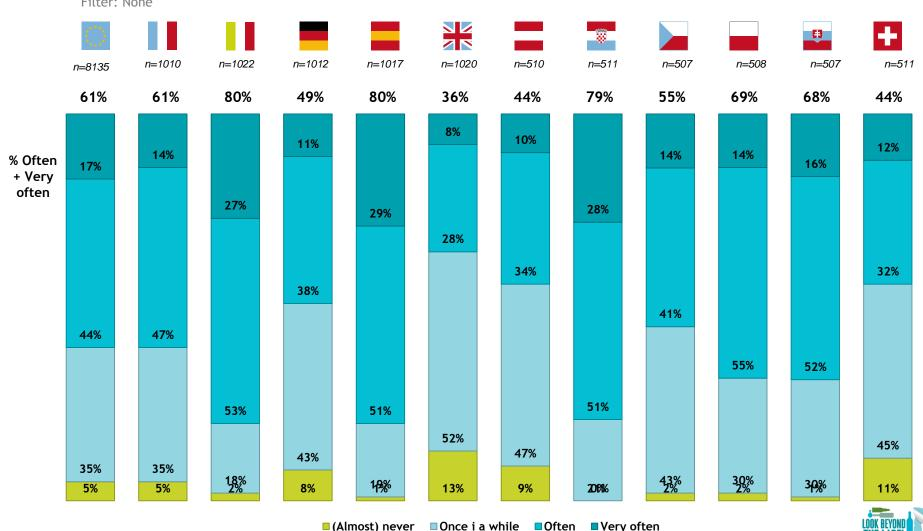




# **FOOD SAFETY WORRIES**

## Spanish, Italian and Croatian consumers most often worry about food safety.

Q: How often do you worry about food safety in general? Filter: None









# **FOOD SAFETY WORRIES**

## EU consumers regularly worry about both contamination and tampering/food fraud

Q: To what extent do you worry about each of the following aspects of food safety? | Filter: None



n=8135

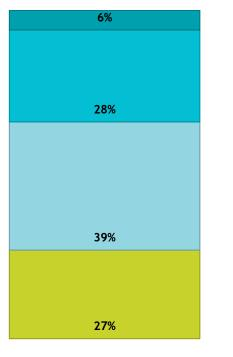
Food contamination or from the packaging into the food product

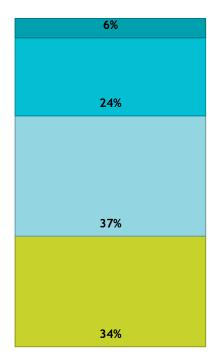
A lot & to some extent

migration of harmful chemicals

66%

Contamination of food through intentional tampering of the product or food fraud 71%





■ A lot ■ To some extent ■ A little bit ■ Not at all

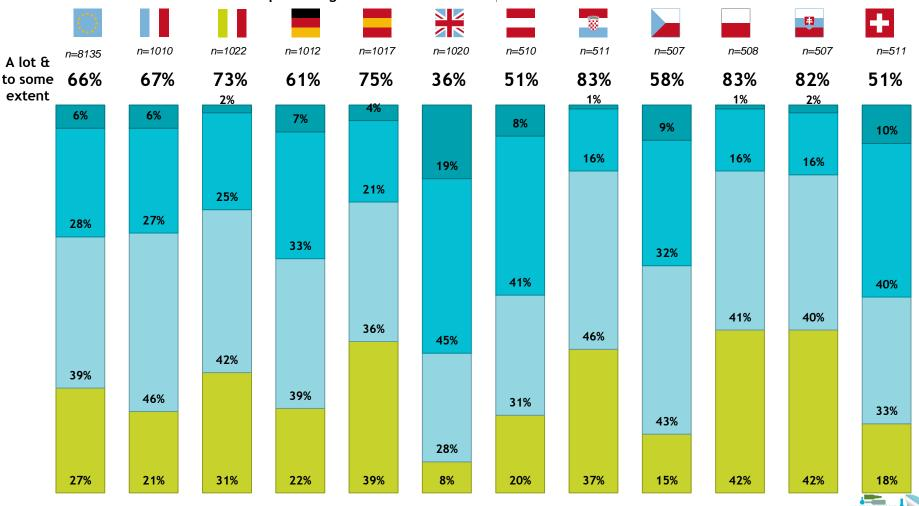




# FOOD SAFETY WORRIES | CONTAMINATION

## Southern and Eastern EU countries are most worried about contamination and chemical migration

Q: To what extent do you worry about each of the following aspects of food safety? Food contamination or migration of harmful chemicals from the packaging into the food product | Filter: None





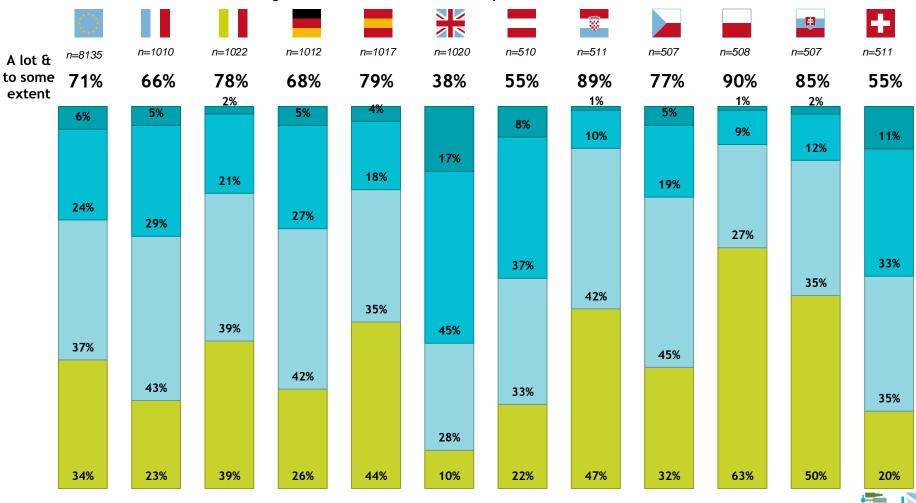


# FOOD SAFETY WORRIES | TAMPERING/FOOD FRAUD

### Southern and Eastern EU countries are most worried about food product tampering

Q: To what extent do you worry about each of the following aspects of food safety?

Contamination of food through intentional tampering of the product or food fraud | Filter: None





**WORRIES** 

■ A lot ■ To some extent ■ A little bit ■ Not at all

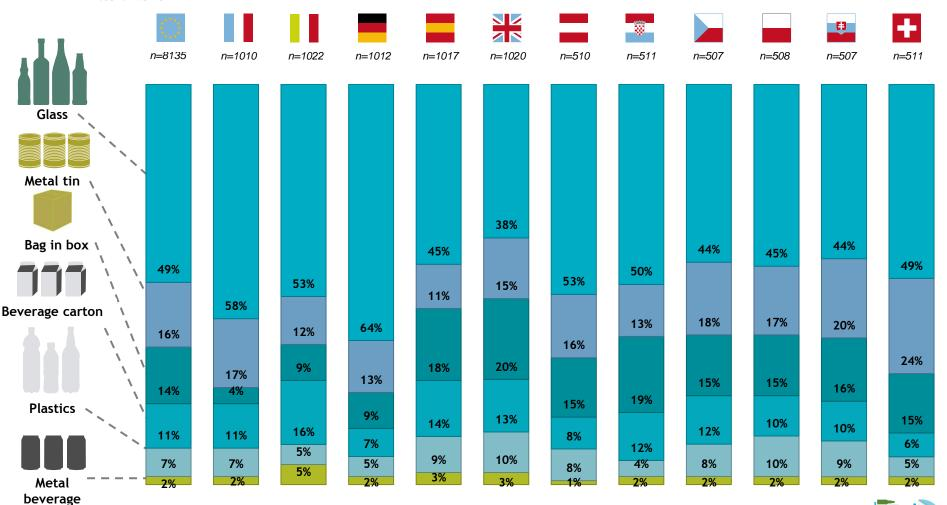


# SAFEST FOOD PACKAGING

## In Germany, glass has the best perception as the safest food packaging material

Q: What do you consider to be the safest food packaging material when it comes to food/beverage safety?

Filter: None





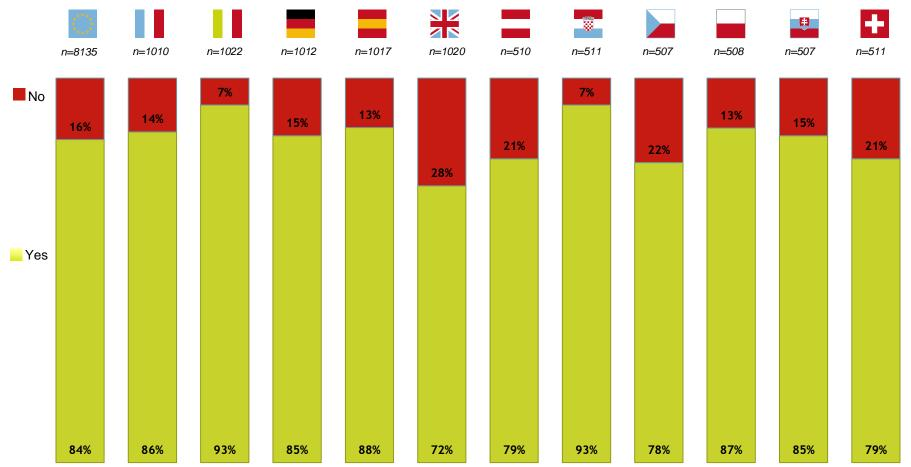
can



# **AWARENESS INTERACTIONS CONTENT**

## Over 8 out of 10 consumers believe chemical interactions from packaging create a health risk

Q: According to various scientific studies, certain materials used to package some food and drink products may cause (minor) chemical interactions with its drink and food content. This could result in a potential risk for your health. Do you personally believe this statement? Filter: None





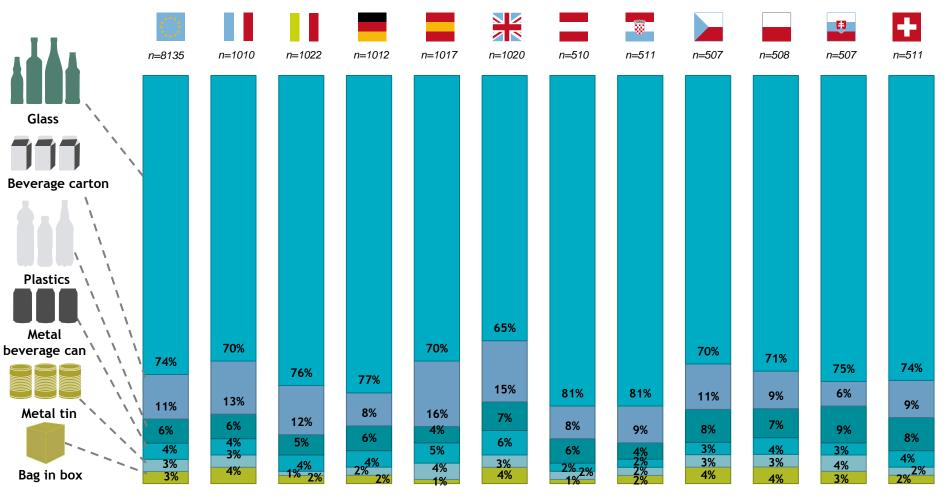


# SAFEST DRINK/BEVERAGE PACKAGING

## For drinks glass safety perception is highest in Austria and Croatia

Q: What do you consider to be the safest drink/beverage packaging material when it comes to food/beverage safety?

Filter: None







n=6931

# RISK PACKAGING INTERACTION WITH FOOD

## Interaction of content with packaging is considered to be lowest for glass and highest for plastics

Q: From the packaging materials listed below, to what extent do you believe there is a risk of interaction between any food or drink products and their packaging? Filter: only if impact on health



I do not believe at all

I fully believe






# RISK PACKAGING INTERACTION WITH FOOD

## Risk perception for glass is similar in all countries

Q: From the packaging materials listed below, to what extent do you believe there is a risk of interaction between any food or drink products and their packaging? N(total)=6931 | Filter: only if impact on health

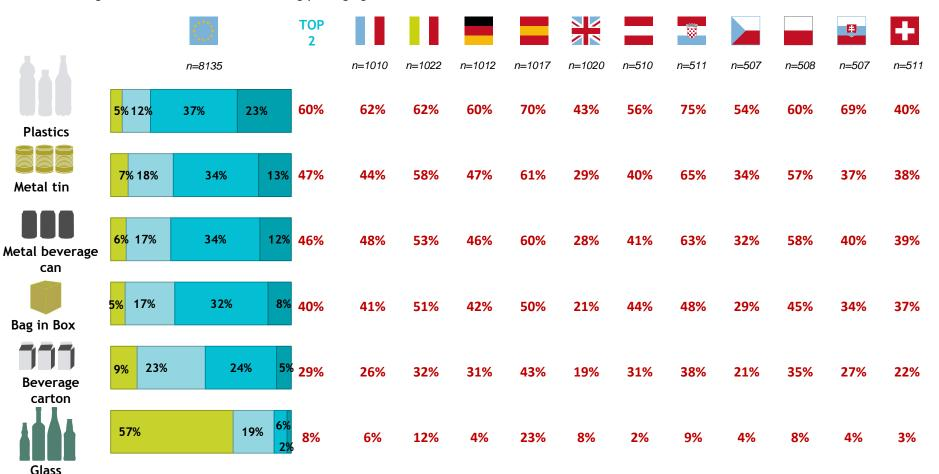




# **FOOD SAFETY WORRIES**

# Europeans worry the most about plastic and metal packages impacting the food and beverage content

Q: To what extent are you worried about food packaging containers impacting the food/beverage content or ingredients for each of the following packaging materials? Filter: None

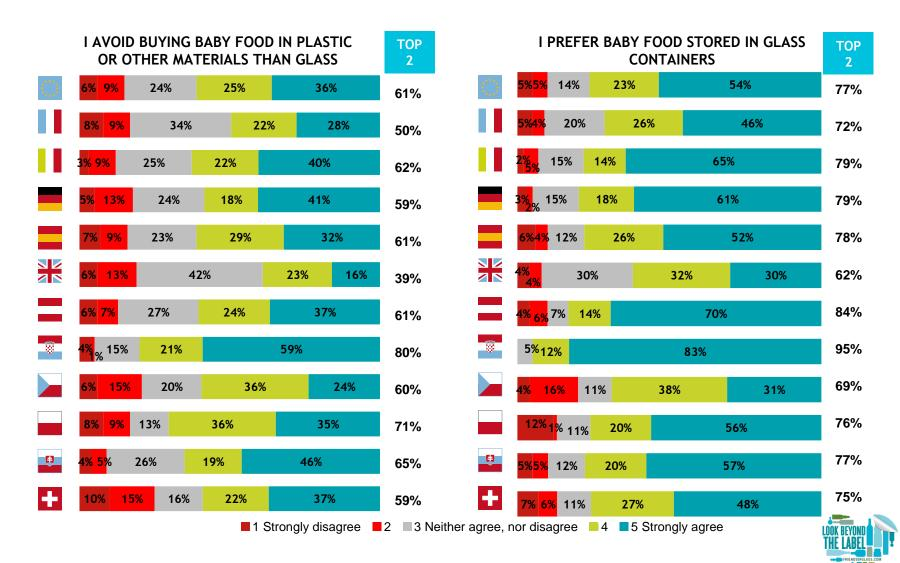




## ATTITUDE TOWARD BABY FOOD PACKAGING

## EU parents clearly prefer glass to store baby food; many avoid buying baby food in plastic

Q: Please indicate to what extent you agree with the following statements Filter: children < 6 y.o. in household

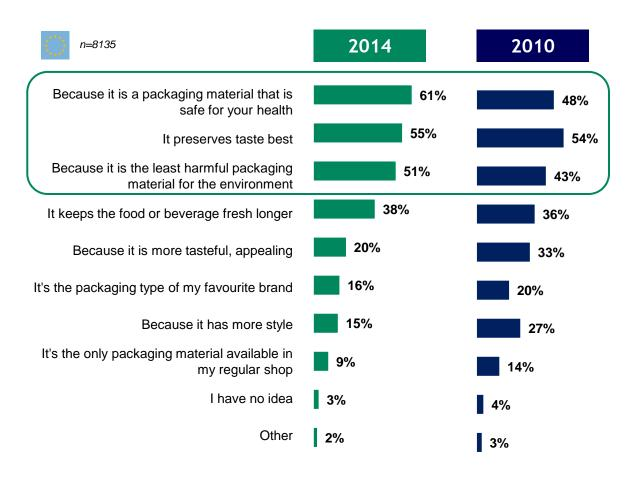






# **REASONS FOR GLASS USAGE**

Q: If you have selected glass in any of the above categories, please select your reason below Filter: None



Main reasons for using glass

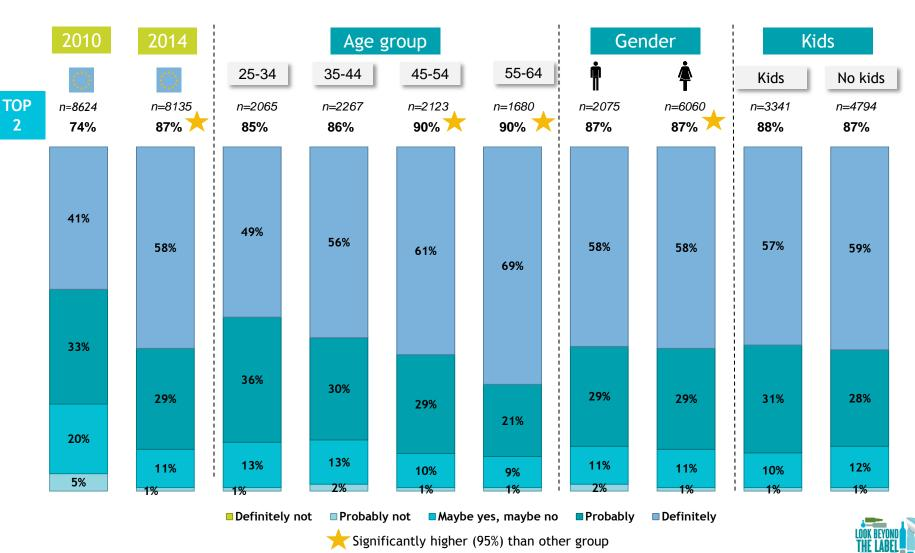




# **RECOMMENDATION GLASS**

## Glass is highly recommended as a better packaging material

Q: Would you recommend glass as a better packaging material to friends and family? Filter: None

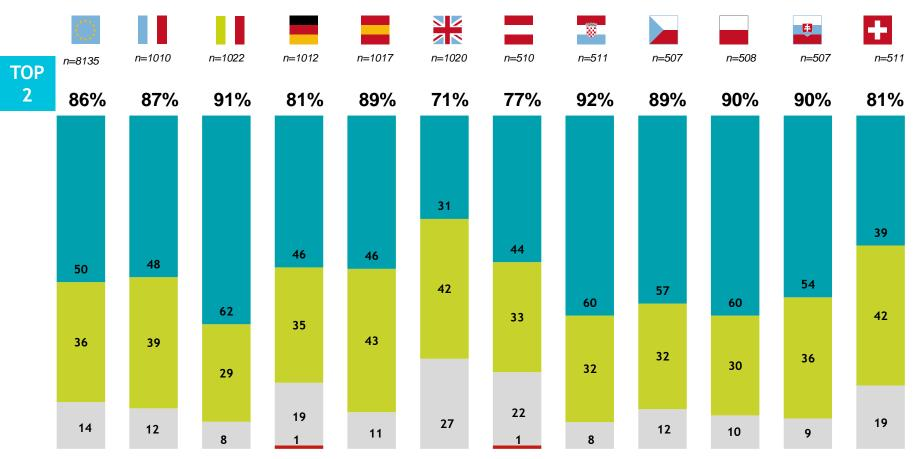




# **GLASS AS REFERENCE MATERIAL**

### Especially in Italy, Spain, Slovakia, Poland and Croatia, impact is important.

Q: As you may already know, glass is used as reference material, e.g. for research and laboratory, to ensure the absence of all possible chemical migration (i.e. for in vitro lab tests). To what extent does this influence your opinion on glass? Filter: None



- ■This has a very positive impact on my perception of glass as packaging ■This has a positive impact on my perception of glass as packaging
- This has not really an impact on my perception of glass as packaging
- ■This has a negative impact on my perception of glass as packaging





# Look Beyond The Label. Become a Friend of Glass.

www.friendsofglass.com